

External Measurement of Student Achievement



Sample Test

Test Instructions

• You are allowed **60 minutes** for this test.

There are different types of questions:

Multiple choice

- Each question has four possible answers. Only one is correct.
- Use only a pencil to shade in the answer bubble of your choice.
- If you make a mistake then rub out your answer completely and shade in the bubble of your new answer.

Open response

- Write your answers in the spaces provided within the test booklet.
- Do not write outside the answer spaces.

تعليمات الاختبار

الزمن المسموح به للاختبار 60 دقيقة.

يتضمن هذا الاختبار أنواع مختلفة من الأسئلة:

أسئلة الاختيار من متعدد

لكل سؤال أربع إجابات محتملة. إجابة واحدة فقط منها صحيحة.

موذج اختبار


- الرجاء استخدام قلم الرّصاص فقط لتظليل دو ائر الإجابات التي تختارها.
- إذا أخطأت في إجابتك، فقم بمسح الإجابة بالكامل ثمّ ظلّل دائرة إجابتك
 الجديدة.

الأسئلة ذات الإجابات المفتوحة

- اكتب إجاباتك في الفراغات المخصصة لها في كتيّب الاختبار.
 - لا تدوّن أيّة إجابة خارج الفراغ المخصص لها.



مجلـس أبـوظـبـي للتعليم Abu Dhabi Education Council التعليم لؤلا



What is the man looking at?

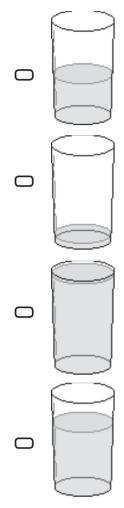
- 🗆 a car
- 🗆 a bike
- 🗆 a bus
- 🔘 a train



This girl is

- reading.
- playing.
- walking.
- sleeping.

This glass is full of water.



4











5

I will meet you at school.



Where are the boys meeting?

- at school
- □ tomorrow
- at the park
- 🗆 today

6



This is a


- 🗆 bag.
- 🗆 bed.
- 🗆 bird.
- 🗆 book.



This girl is

- talking.
- □ falling.
- C cleaning.
- 🗢 drinking.


7



The ball is


- on the chair.
- beside the chair.
- under the chair.
- behind the chair.

9 I am the tallest.










Ali plays soccer with

- □ his friends.
- his brother.
- his teacher.
- his family.

11



This book is about

- □ spoons.
- □ cooking.
- 🗅 markets.
- □ gardening.




The World of Turtles

The turtle is an animal that has a shell on its back. The shell protects the turtle. It is the turtle's house. If the turtle is afraid, it can pull its head, legs and tail into its shell.

Some turtles live on land. Others live in the water. They live where it is warm. Turtles have no teeth, but they eat plants, insects and small animals.

- **12** The part of the turtle that helps to keep it safe is the
 - 🖸 tail.
 - □ legs.
 - 🖸 teeth.
 - □ shell.
- 13 When a turtle is afraid it
 - \Box goes inside its shell.
 - runs away and hides.
 - D bites with its teeth.
 - makes a strange noise.
- 14 A turtle would most likely live
 - □ far from water.
 - \Box in a warm place.
 - \Box in a city with buildings.
 - near a place where it snows.
- List some kinds of turtle food.Give one detail from the text in your answer.
- 16 Compare a turtle and a camel. Tell how they are different. Give one detail from the text in your answer.



What Does Aysha See?

My name is Aysha. When there are clouds in the sky, I like to sit and look at them. Sometimes I see a cloud that is shaped like a boat. Another cloud may look like a big fish. A round, white, fluffy cloud looks like a large soccer ball. When dark clouds come, they look like black horses racing across the sky. Sometimes these clouds bring rain. Watching clouds makes me feel glad.

17 What animal does Aysha think the clouds look like?

- a horse
- 🗅 a camel
- 🗆 a rabbit
- a chicken
- 18 How does Aysha feel when she watches clouds?
 - □ tired
 - angry
 - happy
 - surprised

- **19** What does Aysha like MOST about clouds?
 - \Box their size
 - □ their shape
 - ☐ their colour
 - □ their softness
- 20 What is this text mainly about?
 - □ where Aysha lives
 - 🗢 what Aysha looks like
 - 🗅 how Aysha feels today
 - 🗢 what Aysha likes to do
- 21 Explain what happens when dark clouds come.Give one detail from the text in your answer.



- 22 Just before you pour the mix into paper cups you need to
 - \Box add the milk.
 - □ freeze the milk.
 - □ peel off the paper cup.
 - put spoons in the cups.

23 This text is

- a song.
- a letter.
- a poem.
- □ a recipe.

24 "What you need:"

The list under this heading tells the reader

- \Box how to make the treats.
- \square where to get the berries.
- what to get to make the treats.
- \bigcirc when the treats will be ready.
- **25** Describe what the two pictures show you about the treat.

Give one detail from the text in your answer.